Rencourage®

Lesson Plans

Preparing Students for Life After High School

For Educators

03

Encourage Overview

06

Lesson 1: My Journey

12

Lesson 2: My Careers

21

Lesson 3: My Majors

32

Lesson 4: My Colleges

36

Lesson 5: My Finances

43

Lesson 6: Majors & Careers Quiz

50

Research and Resources

Table of Contents



66

This app helped me with preparing for college. I'm still a junior but I wouldn't have accomplished what I have now if not for Encourage. Thank you Encourage team! :)

-Hope, 11th Grade Mar. 2024

What is Encourage?

The **myOptions® Encourage® College and Career Planning Program** empowers educators to uncover their students' academic interests, future aspirations, and college preferences. We go beyond traditional approaches by generating personalized college matches and scholarship opportunities based on each student's unique preferences and interests, ensuring their lists remain up-to-date.

As an integral part of the program, students gain access to **Encourage**, a comprehensive college and career planning app offered at no cost. This dynamic tool enables them to explore and save majors and careers, discover tailored college matches and scholarship opportunities, access valuable financial aid information, and efficiently manage tasks to ensure a smooth journey toward graduation and beyond.

Our mission is to connect your students with the necessary resources and educational opportunities that will enable them to flourish in their chosen paths after high school.

1

Where does student data go?

Participating students can expect information to be sent directly to colleges, universities, educational service providers, and career service providers for communication purposes. Additionally, they will receive communications from **Encourage**.

2

Can a student opt out of sharing data?

Students can control their preferences within the **Encourage** app by adjusting the **Recruiting Preferences** in their **Profile**. Regardless of their choices, all students can access college and career readiness tools through **Encourage** on their phones, tablets, or computers.

FAQ

3

How is student privacy protected?

We strictly utilize student information for educational purposes and never share student data with commercial marketers. Our compliance team closely monitors all data requests to ensure student information complies with the ESEA guidelines.

4

Is participation mandatory?

This optional and free program gives students valuable information from colleges and universities that aligns with their interests and goals.

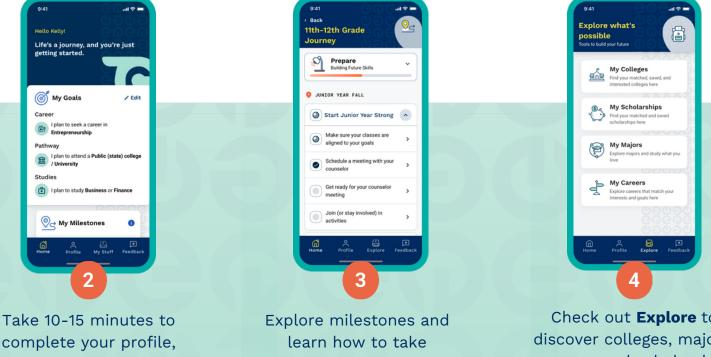
Bencourage.

Quick Start Guide

Create your Encourage account 1

Use the QR code to create your **Encourage** account on your phone, tablet, or computer. You can also go to app.encourageme.com or search for "Encourage" in the Apple App Store or Google Play Store.





complete your profile, set your preferences, and identify your goals. control of your journey.

Check out **Explore** to discover colleges, majors, careers, and scholarships and start planning for life after high school.

Lean on your champions for support

Talk to your champions—parents, guardians, mentors, teachers, or school counselors—and ask for help and support on your college journey. Get more advice and resources at encourageme.com.



Let's get social:



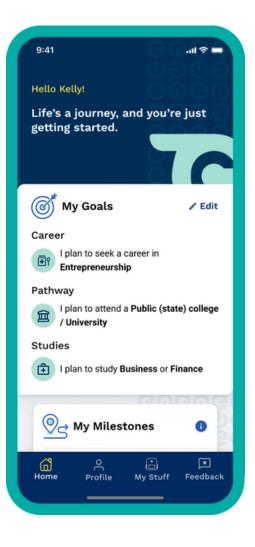
(O) @encourage_app



@encourage_app

Lesson 1 CO

My Journey



The **Encourage** app helps students set achievable milestones so they can reach their goals.

The **My Journey** and **My Milestones** sections of our platform help students...



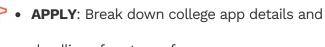
• **PREPARE**: Turn their passions into careers and

build solid support teams!



DISCOVER: Discover colleges, majors, and

careers to build their futures.



deadlines for stress-free success.



• **DECIDE & TRANSITION:** Launch their futures.

Get tips and tools for success after graduation!

• **FINANCE**: Learn how to make college more

affordable and invest in their futures.

The lesson plan on the following pages focuses on college aspirations and dreams. While every student may not be college bound, we stand by research that promotes college readiness as an avenue to equity of college access and attainment.

My Journey

Purpose/Goal:

- All students see college as an option for their future journeys.
- Students set goals to increase college and career readiness.
- Students realize equity of access and attainment of higher education.

Learning Outcomes:

- Goal setting
- College planning
- Career planning
- Collaboration

Materials Needed:

- Writing utensils
- Printouts of the **College Dreaming** activity sheet or the ability to display the sheet so students can create their own graphs

Suggested Time Allotment: 30-40 Minutes

箳 5-10 Minutes: Outline the activity

We designed this exercise using research on college readiness, college acceptance, and closing the achievement gap, concluding that the first step to closing this gap is getting students excited about higher education.

In this activity, students can dream about college, picture themselves in a college setting, and imagine the college life experience.

It can stand alone or with the **My Colleges** lesson, where students hear from someone (ideally like them) who went to college.

Lesson '

My Journey

Question Prompts for Your Class:

- 1. What careers interest you the most?
- 2. Do you know what type of schooling you need for that job/career?
 - a.If you, as the instructor, know this answer, feel free to tell the students the requirements.
- 3. How do you feel when someone asks you if you're going to college?
- 4. What do you think life is like for college students?
- 5. What is an internship?

🍯 15-20 Minutes: Invite students to imagine college life

• Provide the **College Dreaming** activity sheet to students instructing them to use the space in each grid area to answer the corresponding prompt. Encourage creativity through drawing, writing, poems, or clipped-out art.

5-10 Minutes: Students share their grids

• After giving students time to draw or write in each space, ask them to share their grids with the people next to them or with the class.

〕 5 Minutes: Reflect and set a plan

- Review the second page of the **College Dreaming** activity.
- Review the goals as a class.
- Ask students to check the boxes next to the goals they want to achieve over the next year.
- Remind students that these goals are proven to increase their abilities to be college and career ready by the time they graduate high school.
- Encourage students to read the **Champions** section for ways their supporters can help them set and keep their goals.

Check out the end of this section for four ways your students can use the Encourage app to continue exploring this lesson in My Journey.

College Dreaming

I Will Study...

In this box, write words or draw pictures of what you'd like to learn when you go to college.

I Will Live...

In this box, think about the state, city, and type of room you might live in while you're in college.

In My Free Time...

In this box, write words or draw pictures to discuss: Will you be working? Joining clubs? Finding cool internships?

When I Graduate...

In this box, think about your life after college. What will your career be? Where will you live?

College Dreaming



Check the boxes of commitments you can make now.

Focus on earning "A" and "B" grades where possible.

Take a challenging class (AP, IB, or college-level).

Complete 25 hours of community service.

Hit a 90% school attendance goal.

Prepare for the ACT/SAT.

Take 4 years of high school: English, science, math, social studies, and world language.

Champions



Your champions are the family and friends who will help you reach your dreams and goals. Check out this list of conversation starters and activities:

- Tell your champions about the activities you did in this lesson and what you think college will be like for you.
- Ask your champions how they can help you meet the goals you committed to on this page.
- Make a list of questions you have about college together. Then connect with your school counselor to find the answers.
- Consider planning and attending a college visit together! These visits help you learn about what the college offers, and you'll get some cool swag, all at no cost to you.

Remember, your champions are here to support you. Building strong connections with them can make a world of difference. Use these conversation starters and activities to strengthen those relationships. You've got this!

In the App Ce

My Journey



Use My Journey to compare options.

Ask students to complete tasks in **My Journey** to learn about college options.

Discuss as a class: What did you learn? Which type of college or degree would you like to learn more about?

Student Directions:

Log in to **Encourage.** Click **Discover** under **My Milestones.** Under **Learn about college**, click **Learn about different types of colleges.** Read the task and articles. Drop the menu down from **Not Started** and

Drop the menu down from **Not Started** a select **Completed.**



Use **My Journey** to prepare for college fairs.

Ask students to complete tasks in **My Journey** to prepare to meet college reps.

Discuss as a class: When is the next college fair you could attend? Which tips will you use for the fair?

Student Directions:

select Completed.

Log in to **Encourage**. Click **Discover** under **My Milestones**. Under **Learn about college**, click **Attend college fairs**. Read the task, checklist, and article. Drop the menu down from **Not Started** and

grades **11–12**

Use My Journey for self-reflection.

Ask students to complete tasks in **My Journey** to identify what they want from a college experience.

Discuss as a class: What are 3 things you wan

What are 3 things you want from a college experience? What can you ask on a college tour to make sure it is a good fit?

Student Directions:

Log in to **Encourage.** Click **Discover** under **My Milestones.** Click **Build your college wish list.** Click **Picture your ideal college.** Read the task and article. Drop the menu down from **Not Started** and select **Completed**.



Use **My Journey** to build a college list.

Ask students to sort college options.

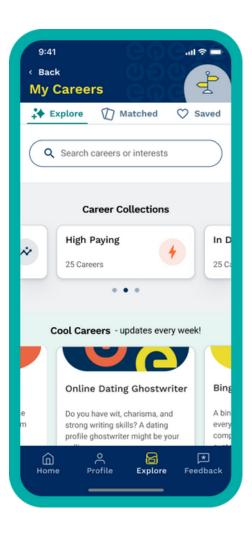
Discuss in class: What are likely, target, and reach schools? What's your why?

Student Directions:

Log in to **Encourage.** Click **Discover** under **My Milestones.** Click **Finalize your college list**. Click **Narrow and balance your list.** Read the task and article. Drop the menu down from **Not Started** and select **Completed**.

Lesson 2 CS

My Careers



It's never too early for your students to start thinking about what problems they care about and how they can make a difference.

The **My Careers** feature makes exploring career options easy and fun!

In My Careers, students can:

- Search by interests (gaming) or careers (video game designer).
- Get recommendations based on their preferences.
- Learn about careers that interest them.
- Favorite their top careers and visit them later.
- Check out each career's salary range, education requirements, training paths, and more!

The lesson plan on the following pages focuses on career exploration and ways students can use Encourage to define a path that is uniquely them.

Lesson 2 CS

My Careers

Purpose/Goal:

- All students reflect on their personal values and how they might connect to professional occupations.
- Students explore online tools that will guide them through career outcomes.
- Students connect continued education to personalized career pathways.

Learning Outcomes:

- College planning
- Career planning
- Self-reflection

Materials Needed:

- Writing utensils
- A device that can access the internet
- Printouts of the **Work Values** activity sheet or the ability to display the sheet so students can create their own inventories
- Printouts of the **Career Overview** activity sheet or the ability to display the sheet so students can create their own overview answer sheets

Suggested Time Allotment: 45-60 Minutes

🔵 5-10 Minutes: Outline the activity

This activity is designed to facilitate the connection between a student's occupational expectations and the educational preparation needed to achieve their goals.

Question Prompts for Your Class:

- 1. What do you think is linked to job/career satisfaction? What will you need in your work environment to feel fulfilled/happy?
- 2. What do you think of when you hear the word "value?"
- 3. What are some of your personal values? Or things that you appreciate in yourself and others?
- 4. Which careers interest you the most?
- 5.Do you know what type of schooling you need for that job/career? (If you, as the instructor, know this answer, feel free to tell the students the requirements.)



My Careers

15-20 Minutes: Work Values activity sheet

Provide the **Work Values** activity sheet to students instructing them to rank the values according to their importance. Students will assign a value to each statement, choosing one value (from 1-6) per statement in each section. One represents the most important value, and 6 represents the least important value.

When students finish ranking the statements, about 10 minutes into the activity, ask them to count their totals in the **Work Values: Rank** section of their activity sheets.

Students find their **totals** by entering each **rank** into the corresponding letter (row) and section (column). The value(s) with the lowest total(s) is their top value(s) and what they will use for their career exploration.

Each student will have one or two of the following values as their top value(s). If a student has three or more, that's okay. Ask them to read the descriptions and pick one for the next activity.

I: Independence: Careers with this value allow employees to take responsibility, work independently, make decisions, and be creative.

S: Support: Careers with this value demonstrate supportive management that stands behind employees. Typically, these jobs involve company policies, supervision, and technical skills.

L: Relationships: Careers with this value focus on service to others, moral values, and working with coworkers in a friendly non-competitive environment.

W: Work Conditions: Careers with this value offer job security and good working conditions such as compensation, independence, and security.

C: Recognition: Careers with this value offer advancement and potential for leadership. They're often considered prestigious.

A: Achievement: Careers with this value are results oriented and allow employees to use their strongest abilities, giving them a feeling of accomplishment.

Lesson 2 CS

My Careers

10-15 Minutes: Students do some career exploration

After giving students time to fill in and identify their work values, ask them to visit **onetonline.org**. Hand out the **Career Overview** activity sheet. Each activity sheet contains the following directions:

Directions:

- Visit onetonline.org.
- Scroll to the Browse by O*Net Data section and click Work Values.
- Click on the list that matches your top work value.
- Browse the list of jobs.
- Select one and fill out the table below for that profession.
- When you're done, follow your teacher for further instructions.

🍯 5 Minutes: Reflect

Pair and Share:

- Which career did you learn about?
- Was any advanced education required? If so, what type of schooling?
- What was the salary range/pay for this career?
- What are this career's primary responsibilities?

And/Or:

Reflect as a Class:

- How many found careers that require education after high school?
- Did anyone find a career they had never considered before?
- How does this activity make you think about your future after graduation?

Students can revisit O*Net and explore those pieces of the career equation to find new and different careers that fit their strengths and interests.

Check out the end of this section for four ways your students can use the Encourage app to continue exploring this lesson in My Careers.

Work Values CS

Directions:

In each **Work Value Section,** rank the statements from 1-6. **1 = most important 6 = least important**

Work Value: Section 1	ID	Rank
I want a job that requires me to be an expert.	А	
I want to be responsible for creating something new.	I	
I would like others to recognize my job as important.	С	
I would like a friendly environment where I'm not competing with coworkers.	L	
I want to work in a place that gives me lots of guidance and direction regarding my objectives and goals.	S	
My pay is extremely important in my career selection.	W	

Work Value: Section 2	ID	Rank
I like to do things myself without a lot of guidance.	I	
I want to be in a role that supports other employees.	S	
Helping others is a top priority for what I end up doing in life.	L	
Having a career that is stable is important to me.	W	
I would like to be considered a leader in what I do.	С	
I'd like to do something where there is a clear end goal in mind.	А	

Name: _____ Date: _____

Work Values CS

Work Value: Section 3	ID	Rank
Structures within a workplace and clear expectations are important to me.	S	
I would like to be in a job that is well-known and valued in my community.	с	
I would like to determine how I spend my time on a day-to-day basis.	I	
Having a job that plays to my strengths is key.	А	
I want a job that feels like it aligns with my morals and community values.	L	
I would like a place to work that feels comfortable.	W	

Work Values: Rank

For each Work Value Section on this worksheet, enter your rank for each ID below.

ID	Section 1	Section 2	Section 3	Total
I				
S				
L				
w				
с				
Α				

Work Values CS

What ID(s) had the lowest total?

The ID(s) with the lowest total represents your strongest work value(s).

I: Independence: Careers with this value allow employees to take responsibility, work independently, make decisions, and be creative.

S: Support: Careers with this value demonstrate supportive management that stands behind employees. Typically, these jobs involve company policies, supervision, and technical skills.

L: Relationships: Careers with this value focus on service to others, moral values, and working with coworkers in a friendly non-competitive environment.

W: Work Conditions: Careers with this value offer job security and good working conditions such as compensation, independence, and security.

C: Recognition: Careers with this value offer advancement and potential for leadership. They're often considered prestigious.

A: Achievement: Careers with this value are results oriented and allow employees to use their strongest abilities, giving them a feeling of accomplishment.

This activity is inspired by the work values profiles provided by O*Net Online. All work values descriptions are adapted from: **onetonline.org/find/descriptor/browse/1.B.2**

Name: _____ Date: _____

Career Overview



Directions:

- Visit onetonline.org.
- Scroll to the Browse by O*Net Data section.
- Click Work Values.
- Click on the list that matches your top work value(s).
- Browse the list of jobs.
- Select one and fill out the table below for that profession.

Career:	
What is the most interesting task this job requires?	
What is a work activity you would do in this job?	
What is the typical educational level for this job?	
What does this job make hourly? Annually?	
What is the projected growth expected for this job?	

In the App CS

My Careers



Use My Careers to host a job fair.

Ask students to create a poster with key job information:

- Salary
- Education level
- Work environment & responsibilities

Direct students to use the search bar in **My Careers** to find this information for a career of interest.

<u>Student Directions:</u> Log in to **Encourage.**

Web: Click My Careers. use the search bar. Mobile App: Click Explore, click My Careers, use the search bar.



Use My Careers for writing reflections.

Ask students to explore the career collection **Emerging Industries**.

After they pick a career that looks interesting, ask students to write a report on the expected responsibilities and how they might relate their strengths to the tasks required of the job.

<u>Student Directions:</u> Log in to **Encourage.**

Web: Click My Careers, click Emerging Industries. Mobile App: Click Explore, click My Careers, click Emerging Industries.



Use My Careers for class presentations.

Ask students on a weekly basis to present on a **Cool Career** that is highlighted on the main page of **My Careers**.

Have students summarize the career by telling the class what makes the job interesting and which careers are similar to the one highlighted.

<u>Student Directions:</u> Log in to **Encourage.**

Web: Click My Careers, view Cool Careers. Mobile App: Click Explore, click My Careers, view Cool Careers.



Prompt career exploration with My Careers.

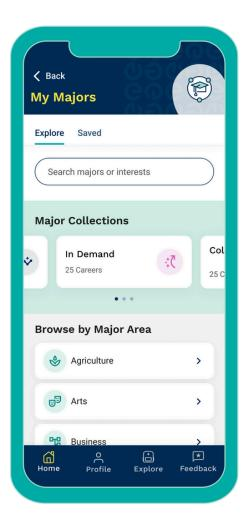
Assign students a career area. Ask that they learn about 3 jobs in their assigned area.

Expectations for their discovery should include the level of education, level of demand, and work environment.

<u>Student Directions:</u> Log in to **Encourage.**

Web: Click My Careers. Scroll to Browse by Career Area, click your assigned career area. Mobile App: Click Explore, click My Careers. Scroll to Browse by Career Area, click your assigned career areas.

My Majors



The **My Majors** in **Encourage** makes exploring, discovering, and choosing a major easy and fun! Students can **save** and **favorite** their top majors and learn which pathways lead to their dream jobs.

In My Majors, students can:

- Browse majors by area (agriculture, arts, business, education, and more).
- Explore common courses taken in each major.
- **Favorite** top majors and visit them later.
- Find majors related to each other.
- Check out the You might love this major if section to match their talents to a field of study.
- Discover and connect with colleges that have majors they are interested in studying.
- Match majors with future careers.
- Explore new programs.

This lesson plan will help students relate their talents to a future major and explore how they can use the My Majors feature in the Encourage app to continue their discoveries.

My Majors

Purpose/Goal:

- Students discover key college terms and opportunities.
- Students reflect on their personal attributes and strengths.
- Students analyze higher education options.

Learning Outcomes:

- College planning
- Career planning
- Self-reflection
- Critical thinking

Materials Needed:

- Major Cards (or) Encourage App
- Access to the internet (or) Encourage App
- Writing utensils

Suggested Time Allotment: 45-60 Minutes

🍯 5-10 Minutes: Outline the activity

This activity helps students connect college majors to specific career paths. Before you begin:

- Let students know there are hundreds of majors out there. The Encourage app has over 400 to explore. Remind them not all colleges offer every major.
- Explain how some majors are required for a specific job while others work for many careers.
 - For example, teaching, dental hygiene, cosmetology, medical practice, and law require a specific degree or license. English and political science don't necessarily connect to one specific career path.
 - Students could have some confusion about degrees not tied to a specific career. Here are some examples of liberal arts success stories to support this dialogue: <u>https://time.com/3964415/ceo-degree-liberal-arts/</u>

My Majors

Question Prompts for Your Class:

- 1. What are the subjects you enjoy in school? Outside of school?
- 2. How do you like to spend your free time?
- 3. What are some activities or hobbies you're passionate about?
- 4. What are your strengths and skills?
- 5. What is a college major?
- 6. Have you heard of any college majors? If so, what have you heard of?
- 7. How can a college major relate to your personal or academic strengths?
- 8. How can a college major relate to job opportunities?

🗑 20-30 Minutes: Explore majors (Option 1: App)

Instructions:

Allow students to open their **Encourage** apps on their devices.

Phone: Instruct students to go to **Explore** along the bottom menu. Web: Instruct students to go to **app.encourageme.com** and log in.

Click My Majors.

Have students click on Trending Majors.

Instruct students to find a major on this screen related to the strengths and passions they reflected on from the class discussion.

Once they have identified a major, ask them to find:

- A description of the major.
- Classes they can take in high school to prepare for that major.
- You might love this major if... section description.
- Two careers related to this major.
- Two colleges offering this major.
 - (This will only populate if the student has matched colleges i.e., a complete profile.)

Then answer the prompts, "Could you see yourself studying this major? How do your unique talents and interests relate to this area of study?"

Have them share out their findings in class.



My Majors

20-30 Minutes: Explore majors (Option 2: No App)

Instructions:

Allow students to select a Major Card (pgs. **25-30** of this booklet) based on the interests, hobbies, and passions they just reflected on in class.

Ask students to go online and find:

- A description of the major.
- At least two colleges offering that major.
- At least two classes a student would take in that major.

Have them share their findings in class.

🗑 10 Minutes: Share and reflect

Questions for Class Reflection:

1. Who wants to share what they learned?

2. How can you choose a college major that fits your strengths?

Check out the end of this section for four more ways your students can use the Encourage app to continue exploring this lesson in My Majors.



Major Cards

Business/Commerce

Find:

- A description of the major
- At least two colleges where this major is offered
- At least two classes a student would take in this major

Psychology

Find:

- A description of the major
- At least two colleges where this major is offered
- At least two classes a student would take in this major

Computer Engineering

Find:

- A description of the major
- At least two colleges where this major is offered
- At least two classes a student would take in this major

Economics

Find:

- A description of the major
- At least two colleges where this major is offered
- At least two classes a student would take in this major

International Relations & Affairs

Find:

- A description of the major
- At least two colleges where this major is offered
- At least two classes a student would take in this major

Urban Studies/Urban Affairs

- A description of the major
- At least two colleges where this major is offered
- At least two classes a student would take in this major

Sociology

Find:

- A description of the major
- At least two colleges where this major is offered
- At least two classes a student would take in this major

Travel/Tourism Management

Find:

- A description of the major
- At least two colleges where this major is offered
- At least two classes a student would take in this major

Logistics & Materials Management

Find:

- A description of the major
- At least two colleges where this major is offered
- At least two classes a student would take in this major

Finance

Find:

- A description of the major
- At least two colleges where this major is offered
- At least two classes a student would take in this major

Statistics

Find:

- A description of the major
- At least two colleges where this major is offered
- At least two classes a student would take in this major

Gerontology

- A description of the major
- At least two colleges where this major is offered
- At least two classes a student would take in this major

Dental Assisting

Find:

- A description of the major
- At least two colleges where this major is offered
- At least two classes a student would take in this major

Medical Assisting

Find:

- A description of the major
- At least two colleges where this major is offered
- At least two classes a student would take in this major

Studio Art

Find:

- A description of the major
- At least two colleges where this major is offered
- At least two classes a student would take in this major

Athletic Training

Find:

- A description of the major
- At least two colleges where this major is offered
- At least two classes a student would take in this major

Occupational Therapy

Find:

- A description of the major
- At least two colleges where this major is offered
- At least two classes a student would take in this major

Massage Therapy

- A description of the major
- At least two colleges where this major is offered
- At least two classes a student would take in this major

Cinematography

Find:

- A description of the major
- At least two colleges where this major is offered
- At least two classes a student would take in this major

Video Game Design

Find:

- A description of the major
- At least two colleges where this major is offered
- At least two classes a student would take in this major

Animal Sciences

Find:

- A description of the major
- At least two colleges where this major is offered
- At least two classes a student would take in this major

Genetics

Find:

- A description of the major
- At least two colleges where this major is offered
- At least two classes a student would take in this major

Museology & Museum Studies

Find:

- A description of the major
- At least two colleges where this major is offered
- At least two classes a student would take in this major

Dance

- A description of the major
- At least two colleges where this major is offered
- At least two classes a student would take in this major

Design & Visual Communications

Find:

- A description of the major
- At least two colleges where this major is offered
- At least two classes a student would take in this major

Speech Pathology

Find:

- A description of the major
- At least two colleges where this major is offered
- At least two classes a student would take in this major

Physician Assisting

Find:

- A description of the major
- At least two colleges where this major is offered
- At least two classes a student would take in this major

Human Resource Management

Find:

- A description of the major
- At least two colleges where this major is offered
- At least two classes a student would take in this major

Early Childhood Education

Find:

- A description of the major
- At least two colleges where this major is offered
- At least two classes a student would take in this major

Music, Performance

- A description of the major
- At least two colleges where this major is offered
- At least two classes a student would take in this major

In the App

My Majors



Use My Majors for research.

Ask students to create major posters that can be displayed around the room for others to view and explore. Posters should include:

- Description
- "You might love this major if..."
- Careers that match the major
- Common courses in this program

Student Directions:

Log in to **Encourage.**

Web: Click **My Majors** and type in the name of an interesting major.

Mobile App: Click **Explore**, click **My Majors** and type in the name of an interesting major.



Use My Majors for writing assignments.

Ask students to write a report on how they might relate their personal strengths to the information found under Overview, Careers, and Colleges for a major that is featured in the Highest-Paying major collection.

Student Directions:

Log in to **Encourage.**

Web: Click My Majors, select the Highest-Paying Majors collection, and select a major of interest.

Mobile App: Click **Explore**, click **My Majors**, select the **Highest-Paying Majors** collection and select a major of interest.

GRADES 11-12

Use My Majors for reflection.

Ask students to write a report on how they might relate their strengths to the classes, study materials, and expectations of a trending major.

<u>Student Directions:</u> Log in to **Encourage.**

Web: Click My Majors, select the Trending Majors collection, and select a major of interest.

Mobile App: Click **Explore**, click **My Majors**, select the **Trending Majors** collection, and select a major of interest.



Use My Majors for exposure.

Assign students a major area to explore, read the larger descriptions, and discover the classes they would take in three majors highlighted in their assigned areas.

<u>Student Directions:</u> Log in to **Encourage.**

Web: Click My Majors, scroll to Browse by Major Area. Click your assigned area. Mobile App: Click Explore, click My Majors, scroll to Browse by Major Area. Click your assigned area.

My Colleges

9:41
< Back
My Colleges
Q Search for a College
🛟 Explore 🕥 Matched 🛇 Saved
Browse colleges that
interest you
T Has My Major(s) T Public
$\overline{(7 2-Year)}$ $\overline{(7 4-Year)}$
Y 2-fear
1. Acceptance Rate
14 Most Financial Aid
¹ Least Student Debt
Browse all colleges >
College Search Tips
Home Profile Explore Feedback

The **My Colleges** feature gives students the resources and freedom to explore college options so they can make the best decisions about their futures.

In My Colleges, students can:

- Explore hundreds of colleges.
- Match with colleges that fit their profiles.
- Favorite their top schools.
- Learn about each school's student body, costs, majors, acceptance rates, and more!
- Connect with schools interested in recruiting them.

Students can choose **not** to share their preferences at any time inside the **Encourage** app in their **Profile** under **Recruiting Preferences**. Regardless of their choices, all students can access college and career readiness tools through **Encourage**.

This section will focus on lessons that support the My Colleges feature in Encourage.

My Colleges

Purpose/Goal:

- Students gain exposure to role models and mentors who have navigated higher education.
- Students engage with peers and discover new information to aid their college and career exploration processes.

Learning Outcomes:

- Goal setting
- College planning
- Career planning
- Collaboration

Materials Needed:

- Optional prompt questions, guest speaker expectations, and a handout to take notes
- Writing utensils

Suggested Time Allotment: 30-45 Minutes

資 5 Minutes: Outline the activity

We designed this activity based on research examining how mentors and role models help close college attainment gaps.

It can be challenging for some students to see themselves in college, especially if they're the first in their families to venture into higher education.

In this activity, you'll invite guests, ideally those with similar backgrounds to your students, to talk about their college experiences. Students can see firsthand what college could be like and learn about paths they can take after high school.

Ideas for Guest Speakers to Talk About College:

- Your high school's alumni who are currently in college.
- Community members or parents of students connected to the school.
- Paraprofessionals who work at your school and just finished their degrees.
- Other teachers with interesting career paths.
- College partners: professors, academic advisors, or career coaches.

My Colleges

30 Minutes: Allow students time to ask questions

Provide students with a list of possible questions and/or allow them to write their own ahead of time:

- What does a typical college school day/week look like?
- Why did you pick the college you attend(ed)?
- What do you wish you would have known before going to college?
- What is your major? Did you change majors? What kinds of classes do/did you take?
- What is the homework like in your classes?
- What are tests like in college?
- What kind of rules do you have to follow in college?

🛑 10 Minutes: Share and reflect

- What did you learn today?
- How has this helped you think about college and career planning?
- What questions did today spark for you? How do you plan to find the answers?
- How do you feel about college planning? Are your feelings any different now that you've heard from our guest(s)?

Check out the next page for four ways your students can use the Encourage App to continue exploring this lesson in My Colleges.

In the App

My Colleges



Use My Colleges to match with schools.

Ask students to update their profiles to match with colleges that fit their interests and future aspirations.

Student Directions:

Log in to **Encourage.**

Click **Profile**.

Click College Preferences.

Click the pencil to update/edit any information that is out of date or missing.

Once updated, go to **My Colleges** (under Explore in the mobile app, or on the side menu from a web browser) to view college matches.



Learn about college profiles with **My Colleges**.

Ask students to find the following for one of their college matches:

- Retention rate
- Acceptance rate
- % of students receiving financial aid

Discuss what each of these mean.

Student Directions:

Log in to **Encourage**. **Web:** Click **My Colleges**. **Mobile App:** Scroll to **My Colleges**, click **View All**, click **Matched**. GRADES 7-12

Use **My Colleges** to compare options.

Ask students to explore two to five of their college matches and identify:

- Which is the largest/smallest college?
- Which has the most affordable tuition?
- Which has the most financial aid awarded to undergrads?
- Which college is closest/farthest away?

Student Directions:

Log in to Encourage. Web: Click My Colleges. Mobile App: Scroll to My Colleges, click View All, click Matched.



Filter colleges with **My Colleges**.

Ask students what is important when it comes to education after high school? Is it what they will study? Location of the school?

Discuss as a class: What filters needed more explanation? What did you discover?

<u>Student Directions:</u> Log in to **Encourage. Web:** Click **My Colleges. Mobile App:** Click **View All** under **My Colleges.**

Ask students to click on a filter or set of filters that interest them most. They can view more filter options by clicking **Browse all colleges.**

Lesson 5 Co

My Finances

K Back My Scholarships
Matched Saved
LEARN ABOUT SCHOLARSHIPS Scholarships are free money for college; > get some guidance here.
25 Scholarships Sort by: Deadline
\$10,000 College Scholarship for High 🔶 🔶 School and College Students
\$10,000
Deadline • December 31, 2021
Help us help you. Take a minute to answer a few more questions to see more scholarships. Get Started
Florida Bright Futures Scholarship 🔿
Deadline + December 31, 2021
Home Profile Explore Feedback

A big part of the college search process is figuring out how to pay for college and whether or not college supports a student's ideal lifestyle.

Encourage contains several features to aid in students' financial knowledge:

My Scholarships

- Matched scholarship opportunities that students can apply for directly from the app.
- Provides a knowledge base on how to navigate FAFSA.

My Journey

• Advice on financial conversations with family and applying and paying for school.

The lesson plan in this section encourages students to think about their ideal lifestyles, seek a career that supports their dreams, and decide if an education after high school is a part of that journey.

Lesson 5 Cor

My Finances

Purpose/Goal:

- Students reflect on their future financial situations.
- Students connect lifestyle to employment and education.
- Students discover careers that fit their future goals.

Learning Outcomes:

- Self-reflection
- Goal setting
- Career readiness
- Financial literacy

Materials Needed:

- My Lifestyle Costs sheet
- My Lifestyle Budget sheet
- Writing utensils

Suggested Time Allotment: 45 min

🍯 5-10 Minutes: Outline the activity

In this activity, students learn financial literacy terms through an exercise where they project their future lifestyles and needs.

Invite students to imagine their ideal future: Where will you live? What will you do in your free time? What will your household look like?

In this activity, students will make choices based on their visions for the future and identify their minimum salaries. They will use this minimum salary to search for jobs online or in the **Encourage** app.

Question Prompts for Your Class:

- 1. What is a salary?
- 2. What are some things you'll have to pay for when you are the head of your household?
- 3. When you think about the future, where are you living? What is your mode of transportation? What does your family look like?
- 4. How do you connect these dreams to your future career?

Lesson 5 C

My Finances

15-20 Minutes: Lifestyle costs and budget

Hand out the **My Lifestyle Costs** worksheet and **My Lifestyle Budget** worksheet to students.

Directions for students (present on the worksheet):

• For each box, select the option that best suits your future lifestyle goals. Write your choice and the cost of that choice in the appropriate row on the **My Lifestyle Budget** sheet.

This activity is meant for simulation. You can dig into specific costs if you know where you want to live as an adult.

There are three cells on the budget worksheet that will require students to do a bit of math.

- Subtotal: They will add all the above costs together.
- Savings: They will take the subtotal and multiply it by .1 (10%)
- Taxes: They will take the subtotal and multiply it by .25 (25%)
- Minimum salary: They will add the subtotal, savings, and taxes then multiply that number by 12 to find their minimum salaries.

A note at the bottom of the sheet informs students they can divide this minimum salary by two if they anticipate having two earners in the household (two adults contributing to their lifestyle choices).

籭 15-20 Minutes: Discover jobs (Option 1: App)

Instruct students to open **Encourage**. Web: Click **My Careers.**

Mobile app: Click Explore, click My Careers.

Type in the name of a career of interest or click a cool career and answer the following:

- Would this career support your ideal lifestyle?
- What level of education is required for this job?

Lesson 5 Co

My Finances

15-20 Minutes: Discover jobs (Option 2: No App)

Instruct students to go to **onetonline.org**. Click the magnifying glass.

Type in the name of a career of interest to answer the following:

- Would this career support your ideal lifestyle?
- What level of education is required for this job?

15-20 Minutes: Discuss as a class or in pairs

- What was your minimum salary?
- Was your minimum salary more or less than you thought it would be?
- Would you have made different choices?
- Were you conservative in your selections?
- Which expenses weren't on the sheet that you think might impact your future salary goals?
- Was the job you looked up above your minimum salary?
- What type of education was required for the job you explored?

Check out the end of this section for four ways your students can use the Encourage app to continue exploring this lesson.

Lifestyle Budget Co

Directions:

For each box, select the option that best suits your future lifestyle goals, and write your choice and the cost of that choice in the appropriate row on the **My Lifestyle Budget** sheet.

This activity is meant for simulation. You can dig into specific costs if you know where you want to live when you are employed full-time.

Housing	Utilities pick what you want	Transportation	
Live with parents: \$0 1 Bedroom rental: \$1400 2 Bedroom rental: \$1800 Own a home: \$2000 Own a large home: \$3000	Water/Electric:\$ 100Cell phone:\$80House phone:\$45Internet:\$70Cable:\$100	Bicycle: \$0 Public transport: \$80 Buy a used car: \$300 Buy a new car: \$600	
Childcare multiply by # of kids No children: \$0 Per child: \$1000	Medical choose 1 Single insurance: \$200 Family insurance: \$400	Clothing choose 1 I don't shop often: \$30 I buy occasionally: \$80 Only brand names: \$250	
Food multiply by # of people \$400	Entertainment choose 1 I don't need much: \$30 I love to go out: \$200 I am never at home: \$500	Personal choose 1 I don't need much: \$30 I like the finer things: \$150	
Travel choose 1 I'm a homebody: \$0 I like to vacation: \$250 Show me the world: \$500	Pets choose 1 No pets: \$0 Cat: \$50 Dog: \$100	Education choose 1 No student loans: \$0 Student loans: \$300	

Lifestyle Budget Co

Category	Choice	Cost
Housing		
Utilities		
Transportation		
Childcare		
Medical		
Clothing		
Food		
Entertainment		
Personal		
Travel		
Pets		
Education		
Subtotal		
Savings	subtotal X 10%	
Taxes	subtotal X 25%	
Minimum Salary*	(subtotal + savings + taxes) X 12	

*You can choose to divide the minimum salary by two if you anticipate having two household earners.

In the App Co

My Finances



Use My Scholarships to find opportunities.

Find a scholarship and answer the prompts below.

Find and discuss as a class:

- Who can apply?
- When was the deadline?
- What kind of goal could you set around applying for scholarships?

Student Directions:

Log in to **Encourage.** Web: Click My Scholarships. Mobile App: Click Explore then My Scholarships.

Click **Get Started** and **answer prompts** to get matched with personalized scholarship opportunities.



Use My Scholarships to apply for funding.

Ask students to select a scholarship and complete the application process as an assignment.

<u>Student Directions:</u> Log in to **Encourage**. **Web:** Click **My Scholarships. Mobile App:** Click **Explore** then **My Scholarships.**

GRADES 11-12

Use **My Journey** to plan financially.

Ask students to think about investing in college. As a class, discuss:

- What did you take away from this article?
- What are the options for paying for college?

Student Directions:

Log in to **Encourage**. Click **Finance** under **My Milestones**. Select **Make a plan for paying for college**. Click **Prepare to talk with your family**. Read the task and article. Mark task complete from the drop-down menu.



Use My Scholarships to learn FAFSA basics.

Ask students to save the date FAFSA opens in their calendars.

Student Directions:

Log in to Encourage. Web: Click My Scholarships. Mobile App: Click Explore then My Scholarships.

Click Learn About Paying for College.

Read the corresponding pop-up window.



Majors and Careers Quiz

	Ready for the	e big reveal?	×	
	tient. Personal Care and Service s s tient. d s s tient. d s s tient. d s s tient. d s tient. d s tient. d s tient. d s tient. d s tient. d s tient. d s tient. d tient.	Computers & Nath € View 12 Major Areas →		
Want to check them later? We'll save your matches under the matched tabs in the My Majors and My Careers areas.				

With thousands of topics to study and new careers emerging daily, students need help sorting through options to find the right fit.

Introducing the Majors and Careers Quiz.

Students will able to:

- Connect with majors and careers that suit their interests and passions.
- Focus on finding a future path.
- Explore exciting new programs and job opportunities.
- Check out colleges that offer majors that match their interests.
- Dive deeper into future career paths and see what they need to succeed in each career.

The lesson plan in this section encourages students to think about their interests and how those interests can fit into educational and career pathways that match their talents.

Lesson 6 CE

Majors and Careers Quiz

Purpose/Goal:

- Students will reflect on their interests through a series of questions.
- Students will connect their interests to majors, careers, and next steps.
- Students will set goals based on their major and career matches.

Learning Outcomes:

- College planning
- Career planning
- Self-reflection
- Critical thinking
- Goal setting

Materials Needed:

- Encourage account
- Device that can access app.encourageme.com
- Writing utensil
- Quiz Reflection worksheet

Suggested Time Allotment: 50-60 min

🍯 5-10 Minutes: Outline the activity

Setting goals is a lifelong skill students will practice in this activity. Students will take the **Majors and Careers Quiz**, a series of 36 reflection questions on **Encourage**.

Once students have logged in to **Encourage**, they will access **My Majors** and the **Start Quiz** button available in the notification banner. The quiz helps students narrow the field from hundreds of possible majors and careers to a smaller, more manageable amount to explore.

Each question has a scale from **strongly dislike** to **strongly like**. The more opinionated a student answers, the better their matches.

Students can take this quiz multiple times if their interests change or they aren't happy with their matches. To retake the quiz, they can click the **Matched** tab and click **Retake the Quiz** at the bottom of the screen.

Lesson 6 Co

Majors and Careers Quiz

Question Prompts for Your Class:

- 1. What is a college major?
- 2. What are different degrees you can earn after high school?
- 3. What is a salary?
- 4. What does it mean if a job outlook has high or low demand?

20 Minutes: Complete the quiz

- Log in to **Encourage**.
- Web: Click My Majors. Mobile app: Click Explore, then My Majors.
- The quiz will be available via a button marked **Start Quiz.**
- If your students don't see the quiz, it might be because they've already taken it. If they'd like to retake it, they can toggle to the **Matched** tab at the top of the screen and click **Retake the Quiz**.
- For best results, students should read the quiz instructions before answering the questions.

🔰 20 Minutes: Dig deeper

When students finish the quiz, they will see a **reveal** page highlighting careers and majors aligning with their quiz answers. When they click the **Majors** results screen, the list of majors is alphabetical.

Students can either:

- Select one major that sounds interesting.
- Select the first, last, or middle major to explore.

Once they select a major, have them respond to the prompts on the **Quiz Reflection** worksheet.

🍯 5-10 Minutes: Share out

Option 1: Pair and share

- What major did you learn about?
- What high school classes could prepare you for that major?
- What career did you explore related to that major?
- What are this career's expected responsibilities?

Option 2: Reflect as a class

- Did anyone find a major and/or career they had never considered before?
- How does this activity make you think about your future after graduation?

Quiz Reflection



Directions:

• Use your results from the **Majors and Careers Quiz**, select a major, then answer the questions below using the Encourage website **My Majors** tab.

Major:	
What high school classes could you take to prepare you for taking this subject in college?	
What statement under "you might love this major if" might apply to you and your interests?	
Do any of the related majors sound interesting?	
Do any of your matched colleges offer this major? If so, which ones?	
Name one career that matches with this major.	
What are some expected responsibilities for that career?	

Quiz Reflection

Directions:

- Take a moment to think about your results and the majors and careers you discovered.
- Fill in the blanks below with your thoughts about your future.
- Check the boxes next to goals you can commit to completing in the next year.

After completing this activity, I want to learn more about:

I think completing the following education after high school fits my future goals:

One thing I will commit to doing in the next year to help me choose my future career is:

Ask to do a job shadow in a career that interests me.

Take high school classes that help me on my college and career path.



Use My Majors in the Encourage app to learn more.

Use My Careers in the Encourage app to learn more.

Write your own commitment:

On the Web CE

Majors and Careers Quiz



Use My Careers to explore job profiles.

Ask students to answer the following:

- What kinds of jobs are in this career area?
- What job can you find in this area that requires no additional education after high school?
- What are the responsibilities of the job you found?

Student Directions:

Log in to **Encourage**. **Web:** Click **My Careers. Mobile App:** Click **Explore,** then **My Careers.** Toggle to **Matched.**

Click a Career Area that sounds interesting.



Use **My Majors** to connect interests and talents to educational pathways.

Ask students to answer the following:

- What skills do you possess that could help you in this major?
- What classes could you take in high school to prepare for this major?
- What majors are related to the major you selected?

<u>Student Directions:</u> Log in to **Encourage**. **Web:** Click **My Majors. Mobile App:** Click **Explore,** then **My Majors.**

Toggle to **Matched.** Click a **Major Area** that sounds interesting.

grades 7-12

Use **My Careers** to connect education pathways to employment.

Ask students to answer the following:

- What job can you find in this area that requires a bachelor's degree?
- What is the salary range and job outlook of the job you found?
- What are some similar careers?

Student Directions:

Log in to **Encourage**. **Web:** Click **My Careers. Mobile App:** Click **Explore**, then **My Careers.** Toggle to **Matched.**

Click a Career Area that sounds interesting.



Use My Majors to create educational displays.

Ask students to create major posters with:

- Description of the major.
- "You might love this major if..." information.
- Careers that match the major.
- Common program courses of the program.

Post their visuals for others to explore.

Student Directions:

Log in to **Encourage**. **Web:** Click **My Majors. Mobile:** Click **Explore,** then **My Majors.**

Toggle to **Matched**. Select a **Major Area** of interest. Then a major from that area to explore.

Share Your Feedback!

Student Feedback

We'd love your students' feedback on the lesson! This QR code will take them to a brief survey.



Educator Feedback

We value your opinion. Scan this QR code to access a brief educator feedback survey.





Our Learning Outcomes

We map our in-app and communications content to the following learning outcomes developed from a national audit on best practices related to college, career, and life readiness.

Academic Success Skills

Career Planning

Collaboration

College Planning

Critical Thinking

Curiosity

DEI/Cultural Competence

Financial Literacy

Goal Setting

Leadership

Professional Skills

Resilience

Social-emotional Learning

Self-reflection

Transition

Work Ethic



Research & Resources

Research

The following resources guided our work:

AASA (n.d.). National college and career readiness indicators. <u>https://www.redefiningready.org/career-ready</u>.

College & Career Readiness & Success Center, Center on Great Teachers & Leaders, & RTI International. (2016). Integrating employability skills: A Framework for all educators. <u>https://ccrscenter.org/sites/default/files/EmployabilitySkills_Workbook.</u> <u>pdf</u>.

Mishkind, A. & College & Career Readiness & Success Center: American Institutes for Research. (2014). Overview: State definitions of college and career readiness. <u>https://eric.ed.gov/?</u> <u>q=overview%3a+state+definitions+of+college+and+career+readiness&id</u> <u>=ED555670</u>.

National Career Development Association. (2004). National career development guidelines framework.

https://www.ncda.org/aws/NCDA/asset_manager/get_file/3384? ver=7802067.

NACE. (2022). Career readiness: Development and validation of the NACE career readiness competencies.

https://www.naceweb.org/uploadedfiles/files/2022/resources/2022nace-career-readiness-development-and-validation.pdf.

Perna, L. W. (2015). Improving college access and completion for lowincome and first-generation students: The role of college access and success programs. Retrieved from <u>https://repository.upenn.edu/gse_pubs/301</u>.

Swail, W., & Perna, L. (2002). Pre-College Outreach Programs: A National Perspective. In Increasing Access to College (pp. 15–34). State University of New York.

Copyright 2023 Encoura. All rights reserved. This lesson plan and its associated materials are protected by copyright laws. The content of this lesson plan, including text, images, and any other creative elements, is the intellectual property of Encoura.

For permissions or inquiries, please contact: help@encourageme.com

Research & Resources